AKF10+ (LCD) (Relay)

Duct-/Immersion temperature sensor



Datasheet

Subject to technical alteration Issue date: 10/11/2023 • A120





The following illustrations show the version with LCD

» APPLICATION

Duct/Immersion sensor for measurement of air temperature and other gaseous mediums for HVAC applications (e.g. supply and exhaust ducts) with pocket Ø=6 mm. LCD models with RGB background light have a transparent cover. Display configuration and threshold values for color changes can be parameterized via Thermokon USEapp. With the option board relay two-point controllers or a 2-stage 2-point controller for temperature can be realized. Can be used as an immersion temperature sensor combined with a thermowell pocket.

»TYPES AVAILABLE

Duct/Immersion sensor with Display temperature - active 0..10 V

• AKF10+ LCD TRV MultiRange <xx>.06

Duct/Immersion sensor with display temperature - active 4..20 mA

• AKF10+ LCD TRA MultiRange <xx>.06

Duct/Immersion sensor optional with display temperature - active 0..10 V + relay

• AKF10+ (LCD) TRV MultiRange <xx>.06 relay

<xx>: mounting length 1.97/3.94/5.9/7.87/9.84/11.81/17.7 in. MultiRange: Measuring ranges adjustable at the transducer

» SECURITY ADVICE - CAUTION



The installation and assembly of electrical equipment should only be performed by authorized personnel.

The product should only be used for the intended application. Unauthorised modifications are prohibited! The product must not be used in relation with any equipment that in case of a failure may threaten, directly or indirectly, human health or life or result in danger to human beings, animals or assets. Ensure all power is disconnected before installing. Do not connect to live/operating equipment.

Please comply with

- Local laws, health & safety regulations, technical standards and regulations
- Condition of the device at the time of installation, to ensure safe installation
- This data sheet and installation manual

» PRODUCT TESTING AND CERTIFICATION



Declaration of conformity

The declaration of conformity of the products are available on our website https://www.thermokon.de/

» NOTES ON DISPOSAL



As a component of a large-scale fixed installation, Thermokon products are intended to be used permanently as part of a building or a structure at a pre-defined and dedicated location, hence the Waste Electrical and Electronic Act (WEEE) is not applicable. However, most of the products may contain valuable materials that should be recycled and not disposed of as domestic waste. Please note the relevant regulations for local disposal.

Page 2 / 5 Issue date: 10/11/2023

»BUILD-UP OF SELF-HEATING BY ELECTRICAL DISSIPATIVE POWER

Sensors with electronic components always have a dissipative power, which affects the temperature measurement of the ambient air. The dissipation in active temperature sensors shows a linear increase with rising operating voltage. This dissipative power has to be considered when measuring temperature. In case of a fixed operating voltage $(\pm 0,2 \text{ V})$ this is normally done by adding or reducing a constant offset value.

Thermokon transducers can be operated with variable operating voltages. The transducers are set at the factory with a reference operating voltage of 24 V =.

At this voltage, the expected measuring error of the output signal will be the least. Other operating voltages, can cause a measurement deviation changing power loss of the sensor electronics.

A recalibration can be carried out directly on the unit or via a software variable (app or bus).

Remark: Occurring draught leads to a better carrying-off of dissipative power at the sensor. Thus temporally limited fluctuations might occur upon temperature measurement.

» USE ENCLOSURE WITH UV AND WEATHER RESISTANCE

After some time, outdoor mounted plastics can lose their color and quality. Therefore, all USE housings are made of special white polycarbonate (PC). The light-stable colorants and additives are used to achieve optimum protection of the polymer while maintaining color stability. The titanium dioxide used is specially developed for polycarbonate and offers excellent UV protection through the reflection of the entire light spectrum including the UV component by 340 nm. This effectively counteracts the otherwise occurring photochemical polymer degradation. The colors stay full for a long time without fading. The material is also resistant to cold and frost.

» TECHNICAL DATA

Measuring values	temperature							
Output voltage	$010~\text{V}$ or $05~\text{V}$, min. load $10\text{k}\Omega$ (live-zero configuration via Thermokon USEapp)							
Output Amp	420 mA, max. load $500Ω$							
Output switch contact	2 floating contacts for 24 V ~ or 24 V = / 3 A							
Power supply	TRV 1535 V = or 1929 V ~ SELV		TRA 1535 V = SELV					
Power consumption	max. 2,5 W (24 V =) 4,3 VA (24 V ~)							
Output signal range temp. *Scaling analogue output	+40+240 °F (default setting), selectable from 8 temperature ranges-30+130 0+250 +40+140 0+150 +30+480 0+100 +40+240 +40+90 °F, optionally configurable via Thermokon USEapp							
Operating temperature range * Max. permissible operating temp	sensor pocket -58+320 °F	electronic enclo-4+158 °F (with -31+158 °F (w/o	LCD)	mounting base -31+194 °F				
Accuracy temperature	±0,5 K (typ. at 70 °F)							
Display	LCD 1.14x1.38 in. with RGB backlight							
Enclosure	enclosure USE-M, PC, pure white, cover PC, transparent, with removable cable entry, UV resistant							
Protection	IP65 according to EN 60529							
Cable entry	TRV TRA Flextherm M20, for wire max. Ø=0.180.35 in., removable		Relay M25 with fourfold cable entry for wire with max. Ø=0.28 in., removable					
Connection electrical	removable plug-in terminal, max. 14 AWG							
Pocket	stainless steel V4A, Ø=0.24 in., mounting length: 1.97 3.94 5.9 7.87 9.84 11.81 17.7 in.							
Ambient condition	max. 85% rH short term condensation							
Mounting	with duct temperature of 194248 °F mounting flange MF6DS flexible, at 248500 °F mounting flange MF6 (brass) is recommended							

Issue date: 10/11/2023 Page 3 / 5

» CONFIGURATION



The Thermokon bluetooth dongle with micro-USB (Item No.: 668262) is required for communication between USEapp and USE-M / USE L products. Commercial bluetooth dongles are not compatible.



Application-specific reconfiguration of the devices can be carried out using the Thermokon USEapp. The configuration is carried out in the voltage-supplied state.

The configuration-app and the app description can be found in the Google Play Store or in the Apple App Store.

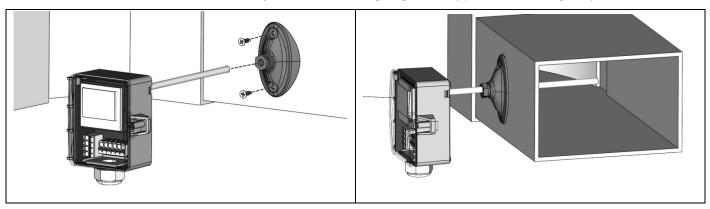
» APPLICATION NOTICE



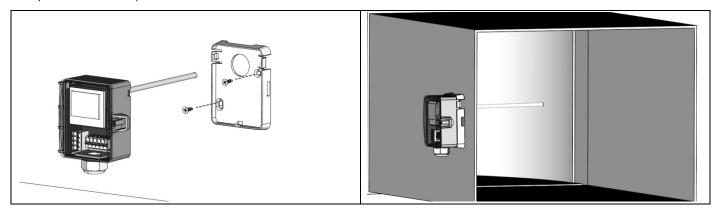
The Bluetooth dongle snaps into the socket easily. When removing, please fix the plug-in card (option PCB) so that it is not unintentionally pulled out.

» MOUNTING ADVICES

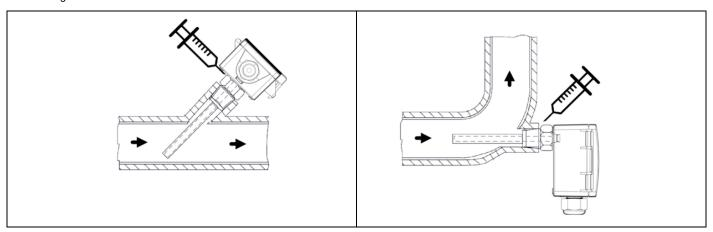
The sensor can be mounted on the ventilation duct by means of the mounting flange MF6DS (optional with mounting base).



Optional mounting with mounting base (Item No. 631228), please note the installation depth of the sensorpocket. (permissible ambient temperature -35..+70 °C)



Mounting with immersion pocket or compression fitting for usage in liquid media. Use contact fluid for better heat transfer between sensor and measuring medium.

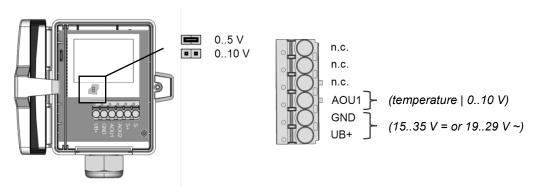


Page 4 / 5 Issue date: 10/11/2023

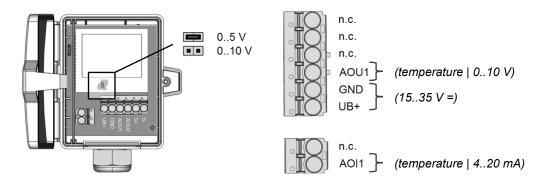
» CONNECTION PLAN

To change the output voltage range (default 0..10 V to 0..5 V) via jumper, the display must be removed from the board first.

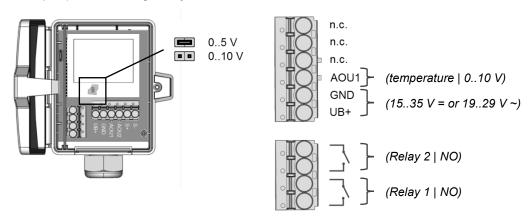
AKF10+ LCD TRV MultiRange



AKF10+ LCD TRA MultiRange

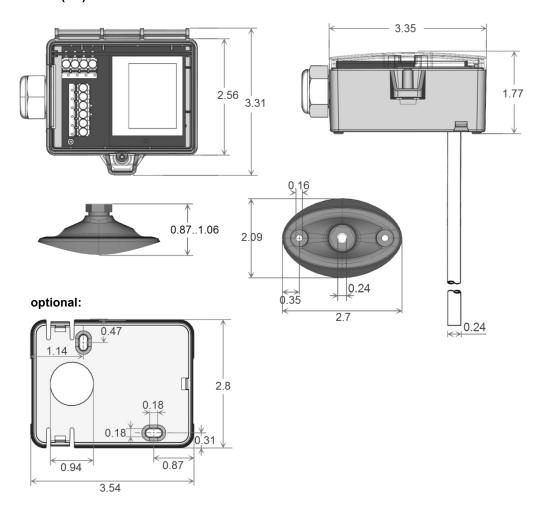


AKF10+ (LCD) TRV MultiRange Relay



Issue date: 10/11/2023 Page 5 / 5

» DIMENSIONS (IN.)



» ACCESSORIES (INCLUDED IN DELIVERY)

Mounting flange MF6DS Item No. 669016
Mounting kit universal Item No. 748551

• Cover screw + screw cover• 2 Rawlplugs • 2 Screws (countersunk head) • 2 Screws (rounded head)

» ACCESSORIES (OPTIONAL)

Bluetooth dongle
Cable entry M25 USE white, sealing insert 4x Ø=0.28 in. (4 pcs)
Mounting base
VA-Compression fitting type KL6VA
Mounting flange MF6 (brass)
Sealing insert M20 USE white, 2x Ø=0.28 in. (for 2 wire; PU 10 pieces)

Item No. 668262
Item No. 641364
Item No. 103213
Item No. 003407
Sealing insert M20 USE white, 2x Ø=0.28 in. (for 2 wire; PU 10 pieces)

Thermowell pockets stainless steel / brass for sensors with pocket \emptyset =0.24 in.

length	1.97 in.	3.94 in.	5.9 in.	7.87 in.	9.84 in.	11.81 in.	17.7 in.
THMSDS	610995	611008	611015	611022	611763	611039	611046
THVADS	611152	611817	611824	611848	611862	611879	611893

MS-thermowell pocket (brass, suitable up to 16 bar) type THMSDS <xx>.

VA-thermowell pocket (stainless steel, suitable up to 40 bar) type THVADS <xx>.